




Thin Film Bar MOS Capacitors



Product may not be to scale

The bar capacitor is a MOS capacitor designed for hybrid assemblies requiring ultra high power rating with miniature case size.

FEATURES

- Robust MOS construction
- Allows for multiple wire bonds. At the lowest values, case A will accept 7 bonds and case B will accept 15.
- Low D, high Q
- · Excellent load life stability

APPLICATIONS

- Hybrid assemblies
- Low pass LC, RC, or LRC lumped filter
- RF blocking on DC feeds
- · Impedance matching
- SiC or GaN high frequency / high power applications

WV (DC) VALUES AND TOLERANCES				
CAPACITOR MODEL	Α	В	UNIT	
Case Size	1204	2404		
Capacitance Values	5 to 50	10 to 100	pF	
Tolerance	5	5	%	
DC Working Voltage	100	100	V	

STANDARD ELECTRICAL SPECIFICATIONS			
PARAMETER	VALUE	UNIT	
Capacitance Range	5 to 100	pF	
Absolute Tolerance, 1 kHz (1)	Down to ± 5	%	
Absolute TCC, -55 ° to 125 °C	± 50	ppm/°C	
Operating Temperature Range	-55 to +150	°C	
Operating Voltage	100 max.	V	
Dissipation Factor, 1 MHz	0.01 max.		
Absolute Value Stability, 1 kHz, 1000 h, 70 °C, 100 V _{DC}	± 0.25	%	
Short Time Overload, 2 x Rated Voltage, 25 °C, 5 s	± 0.25	%	
Thermal Shock, MIL-STD-202, Method 107 F	± 0.25	%	
Moisture Resistance, MIL-STD-202, Method 106*	± 0.25	%	
High Temperature Exposure, 100 h, 150 °C	± 0.25	%	
Low Temperature Operation, -65 °C, 45 min, 100 V _{DC}	± 0.25	%	

Note

(1) See table "Case Size Value and Tolerance".





Vishay Electro-Films

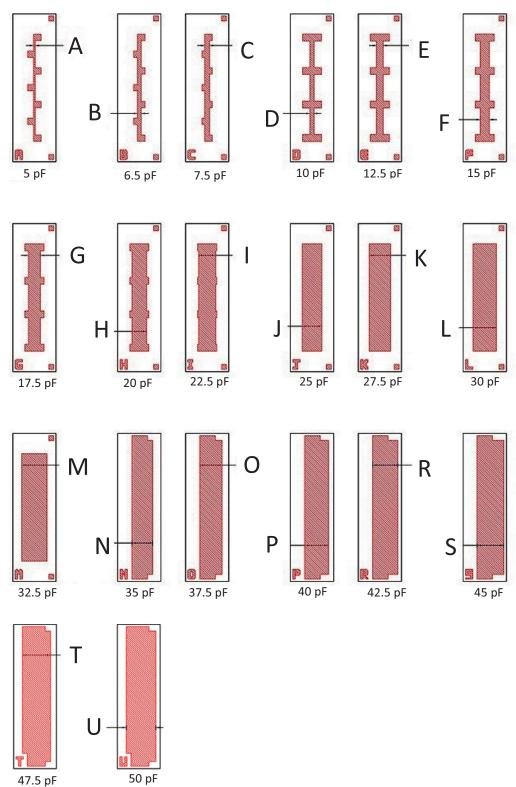
MECHANICAL SPECIFICATIONS			
PARAMETER	VALUE		
Chip Substrate Material	Silicon		
Dielectric	Silicon dioxide		
Top Termination	Au 1 μm min.		
Case Size	See table "Case Size Value and Tolerance"		
Passivation	None		
Number of Pads	1		
Back Termination (Epoxy only)	TiW/Au		

NOMINAL VALUE (pF)	CASE TYPE A	CASE TYPE B	BEST TOLERANCE (± %)	MAX. OPERATING VOLTAGE (V)
5	+	-	10	100
7.5	+	-	7	100
10	+	+	5	100
12.5	+	+	5	100
15	+	+	5	100
17.5	+	-	5	100
20	+	+	5	100
22.5	+	-	5	100
25	+	+	5	100
27.5	+	-	5	100
30	+	+	5	100
32.5	+	-	5	100
35	+	+	5	100
37.5	+	-	5	100
40	+	+	5	100
42.5	+	-	5	100
45	+	+	5	100
47.5	+	-	5	100
50	+	+	5	100
55	-	+	5	100
60	-	+	5	100
65	-	+	5	100
70	=	+	5	100
75	-	+	5	100
80	=	+	5	100
85	=	+	5	100
90	-	+	5	100
95	-	+	5	100
100	-	+	5	100



Vishay Electro-Films

CASE SIZE A 0.12" x 0.035"

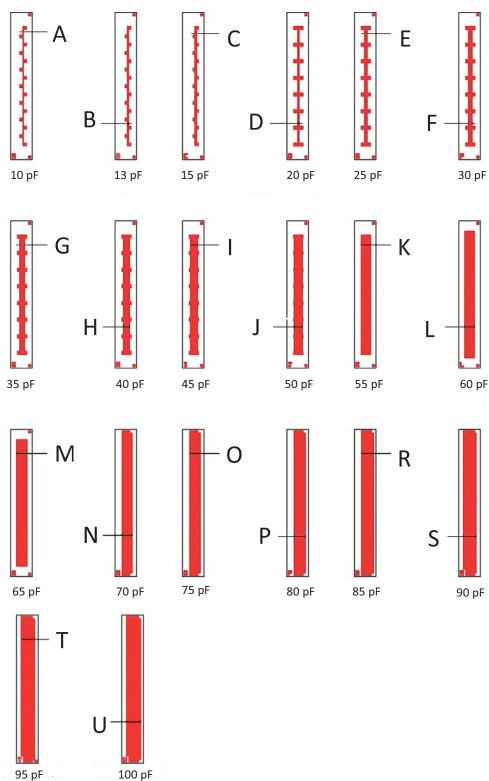






Vishay Electro-Films

CASE SIZE B 0.24" x 0.035"

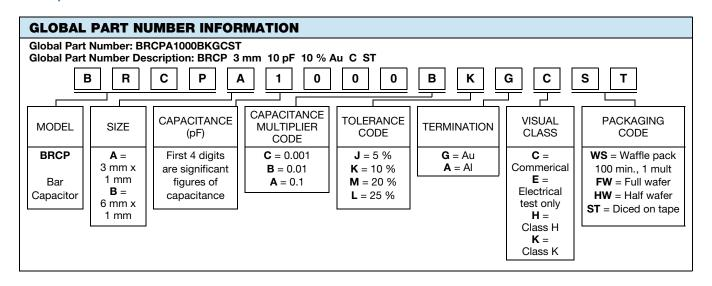






www.vishay.com

Vishay Electro-Films





Legal Disclaimer Notice

Vishay

Disclaimer

ALL PRODUCT, PRODUCT SPECIFICATIONS AND DATA ARE SUBJECT TO CHANGE WITHOUT NOTICE TO IMPROVE RELIABILITY, FUNCTION OR DESIGN OR OTHERWISE.

Vishay Intertechnology, Inc., its affiliates, agents, and employees, and all persons acting on its or their behalf (collectively, "Vishay"), disclaim any and all liability for any errors, inaccuracies or incompleteness contained in any datasheet or in any other disclosure relating to any product.

Vishay makes no warranty, representation or guarantee regarding the suitability of the products for any particular purpose or the continuing production of any product. To the maximum extent permitted by applicable law, Vishay disclaims (i) any and all liability arising out of the application or use of any product, (ii) any and all liability, including without limitation special, consequential or incidental damages, and (iii) any and all implied warranties, including warranties of fitness for particular purpose, non-infringement and merchantability.

Statements regarding the suitability of products for certain types of applications are based on Vishay's knowledge of typical requirements that are often placed on Vishay products in generic applications. Such statements are not binding statements about the suitability of products for a particular application. It is the customer's responsibility to validate that a particular product with the properties described in the product specification is suitable for use in a particular application. Parameters provided in datasheets and / or specifications may vary in different applications and performance may vary over time. All operating parameters, including typical parameters, must be validated for each customer application by the customer's technical experts. Product specifications do not expand or otherwise modify Vishay's terms and conditions of purchase, including but not limited to the warranty expressed therein.

Except as expressly indicated in writing, Vishay products are not designed for use in medical, life-saving, or life-sustaining applications or for any other application in which the failure of the Vishay product could result in personal injury or death. Customers using or selling Vishay products not expressly indicated for use in such applications do so at their own risk. Please contact authorized Vishay personnel to obtain written terms and conditions regarding products designed for such applications.

No license, express or implied, by estoppel or otherwise, to any intellectual property rights is granted by this document or by any conduct of Vishay. Product names and markings noted herein may be trademarks of their respective owners.